VOCALIZATION AND COORDINATED FEEDING BEHAVIOR OF THE HUMPBACK WHALE IN SOUTHEASTERN ALASKA

CYNTHIA G. D'VINCENT,* RUSSELL M. NILSON* AND RICHARD E. HANNA**

ABSTRACT

Coordinated feeding behavior of the humpback whale (*Megaptera* novaeangliae) was observed over a 3-day period in southeastern Alaska. Using distinctive pigmentation markings on the flipper, we verified that each whale maintained a constant physical orientation and spatial relationship within the group during vertical lunge-feeding maneuvers. A uniform vocalization, with a fundamental frequency of approximately 500 Hz, was closely associated with the initiation of the cooperative feeding behavior. A final, linearly ascending vocalization preceded simultaneous surfacing in the vertical lunge-feeding maneuver.

INTRODUCTION

At the southwest tip of Admiralty Island in southeastern Alaska (57°27'N, 133°51'W) an 80-m shoal separates two deep bodies of water, Chatham Strait and Frederick Sound. The strong upwelling currents created by this shoaling results in productive surface layer due to the increased nutrient supply. In this productive area we observed eight humpback whales (*Megaptera novaeangliae*) feeding on euphausiid crustaceans (*Euphausia pacifica*) and herring (*Clupea harengus*) in a coordinated manner over a three-day period.

When first sighted, on 9 August 1983, several members of the POD were swimming at the surface, with mouths agape and ventral pleats extended engaged in lateral lunge feeding (Jurasz and Jurasz, 1979; Watkins and Shevill, 1979; Hain *et al.*, 1982). We followed the pod for over an hour to photograph the ventral surface of their flukes for individual identification purposes (Katona *et al.*, 1979). The whales remained in a group during this period, independently lateral lunge-feeding on euphausiids with no apparent synchronization or cooperation within the pod. Recordings of vocalizations were made with a Nakamichi 681 ZX tape recorder, with an Ithaco 257AM preamplifier and a Clevite CH-17U hydrophone with a combined frequency response ± 3 decibles (db) from 20 hertz (Hz) to 22 kilohertz (kHz). Aside

* Ocean Research Under Sail, Inc., P.O. Box 1167, Monterey, CA 93942

** Department of Zoology, San Diego State University, San Diego, CA 92182

Sci. Rep. Whales Res. Inst., No. 36, 1985, 41-47 from "grunts", very little vocalization was evident while the whales were surface swimming or lateral lunge-feeding. The limited vocalizations of humpback whales on feeding grounds have been reported by other researchers (Perkins and Whitehead, 1977; Thompson *et al.*, 1977).

A different feeding strategy was then initiated by the pod; all of the whales submerged, a single ring of bubbles 20-m in diameter appeared on the surface, and seven of the eight whales surfaced simultaneously within the ring of bubbles in a vertical lunge-feeding manner. The bubbles continued to emerge for about 15 s, until the remaining member of the pod surfaced after apparently completing the bubble "net." Whether the bubble net was used to concentrate the prey or simply enclose naturally occurring concentrations of prey is uncertain; however, curtains of bubbles can form an effective barrier to schooling fish (Bates and VanDerwalder, 1964).

After about 1 h of coordinated feeding on euphausiids, the whales began to feed on a large school of herring (approximately 200-m in diameter) which had moved into the area. The whales continued to utilize the vertical lungefeeding strategy, but blowing a bubble net was not part of the repertoire. Humpback whales have been observed employing bubble nets for herring, and Jurasz and Jurasz (1979) reported that the net diameter is larger than that used for euphausiids.

The duration between surfacings varied from 5 to 15 m, and feeding bouts lasted up to 6 h. Over the 3-day observation period, feeding was interspersed with apparent resting periods during which time no surface feeding was observed.

The synchronized feeding on euphausiids within the bubble net and on herring without a bubble net seemed to be cooperative and structured. In the 130 vertical lunge-feeding maneuvers which we recorded with still and motion picture cameras, the feeding group of humpback whales always surfaced simultaneously in an identical formation (Fig. 1). By using distinctive pigmentation markings on the pectoral fins, we were able to verify that each whale maintained a constant physical orientation and spatial relationship within the group during vertical lunge-feeding maneuvers (Figs 2 and 3).

We recorded a uniform vocalization (Fig. 4) when the humpback whales initiated their cooperative vertical lunge-feeding behavior. The vocalization, heard only while the entire group was submerged, was 45 to 58 s in duration and began about 90 s prior to their surfacing. These phonations consisted of a distinct series of narrow bandwidth tones which were mostly constant in amplitude and slightly ascending and modulated in frequency. The vocalization ended with a drop and then upward sweep in frequency. The fundamental frequency was approximately 500 Hz, with multiple associated harmonics perceptible until they disappeared in the background noise above 8 kHz. The drop reached 400 Hz with an upward sweep to 800 Hz. These tonal segments were each 3 long. After this initial series of tonal segments, and an 11- to 14pause, a final vocalization of about 6 preceded the vertical lunge-feeding

maneuver. This last vocalization differed from the previous tonal segments in that it ascended linearly from 450 Hz to 600 Hz. In one instance the final vocalization was omitted and the whales surfaced without an devious group structure.

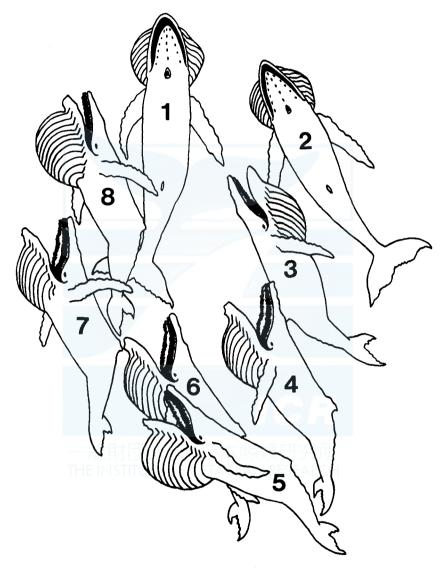


Fig. 1. The physical orientation of the group of eight humpback whales (*Megaptera* novaeangliae) feeding on herring. Whales #1 and #2 maintained a vertical position throughout the lunge-feed, with Whale #1 rising higher than #2. Whale #1 was the largest of the group. (Illustration by Robert J. Western.)

D'VINCENT, NILSON AND HANNA



Fig. 2. The group of eight humpback whales lunge-feeding, 9 August, 1983.




Fig. 3. The group of eight humpback whales lunge-feeding, 11 August, 1983.

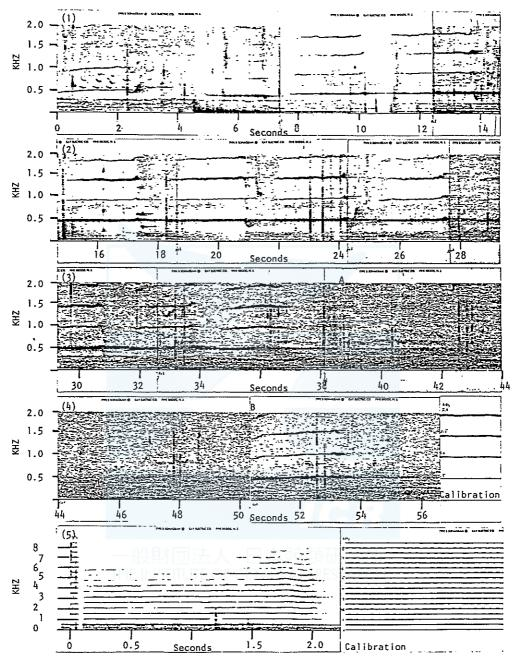


Fig. 4. Spectrographic representation of humpback whale vocalizations. Graphic representation of the vocalizations was obtained by playing the sounds through a Kay sonograph spectrum analyzer (model 7029A). Graphs 1 through 4 represent total sequence recorded prior to each vertical lunge-feeding maneuver, filter bandwidth 11.2 Hz. Graph 5 represents a portion of the final vocalization which begins at B on graph 4 (B) showing harmonics up to 8 kHz, filter bandwidth 45 Hz. Extraneous vocalizations most clearly represented are Steller's sea lions (A) (*Eumetopias jubatus*).

Apparent cooperative feeding behaviors associated with vocalizations have been reported for killer whales (*Orcinus orca*) preying on schooling fish (Steiner *et al.*, 1979). Jurasz and Jurasz (1979) observed apparent cooperative feeding in humpback whales in which breathing and surfacing were coordinated. They also recorded a uniform vocalization during feeding behaviors involving more than one whale, but only when the prey species was herring. This vocalization began with a "buzzing pattern" which was not present in our recordings. Annual changes in humpback whale vocalizations on the breeding grounds have been demonstrated (Winn and Winn, 1978; Winn *et al.*, 1981), and vocalizations on the feeding grounds may also vary from year to year. Our observations of the humpback whale feeding behavior closely corroborate those of others (Jurasz and Jurasz, 1979; Watkins and Schevill, 1979; Hain et al., 1982), but we document for the first time the spatial orientation of individual whales and demonstrate the cooperative nature of the feeding behavior.

ACKNOWLEDGEMENTS

We gratefully acknowledge Al Giddings of Ocean Images, Inc. for providing 16-mm film footage of this feeding behavior for our review, and for providing the time and equipment necessary for its analysis. We kindly thank C. Malme and P. Miles of Bolt Beranek and Newman for the sonograph analysis of the acoustic recordings. For the review of this manuscript and their useful criticism we thank D. Rice, A. Wolman, A. Baldridge and D. Withrow.

REFERENCES

- BATES, D.W. and J.G. VANDERWALDER, 1964. Exploratory experiments on the deflection of juvenile salmon by means of water and air jets. Fish-Passage Research Program, Review of Progress, U.S. Bureau of Commercial Fisheries, Seattle 3: 1-14.
- HAIN, J.H.W., G.R. CARTER, S.D. KRAUS, C.A. MAYO and H.E. WINN, 1982. Feeding behavior of the humpback whale, *Megaptera novaeangliae*, in the western North Atlantic. *Fishery Bulletin*, 80: 259– 268.
- JURASZ, C.M. and V.P. JURASZ, 1979. Feeding modes of the humpback whales, Megaptera novaeangliae, in southeast Alaska. Sci. Rep. Whales Res. Inst., 31: 69-83.
- KATONA, S., B. BAXTER, O. BRAZIER, S. KRAUS, J. PERKINS and H. WHITEHEAD, 1979. Identification of humpback whales by fluke photographs. In: H.E. WINN and B.L. OLLA (ed.) Behavior of marine animals, 3: 33–44, Plenum, New York.
- PERKINS, J. and H. WHITEHEAD, 1977. Observations on three species of baleen whales off northern Newfoundland and adjacent waters. J. Fish. Res. Board Can., 34: 1436–1440.
- STEINER, W.W., J.H. HAIN, H.E. WINN and P.J. PERKINS, 1979. Vocalizations and feeding behavior of the killer whale (Orinus orca). J. Mamm., 60: 823-827.
- THOMPSON, P.O., W.C. CUMMINGS and S.J. KENNISON. 1977. Sound production of humpback whales, Megaptera novaeangliae, in Alaskan waters. Journal of the Acoustical Society of America, 62: S89 (Supplement No. 1).

- WATKINS, W.A. and W.E. SCHEVILL, 1979. Aerial observation of feeding behavior in four baleen whales: Eubalaena blacialis, Balaenoptera borealis, Megaptera novaeangliae, Balaenoptera physalus. J. Mamm., 60: 155–163.
- WINN, H.E., T.J. THOMPSON, W.C. CUMMINGS, J. HAIN, J. HU DNALL, H. HAYS, and W.W. STEINER, 1981. Song of the humpback whale: population comparisons. *Behavioral Ecology and Sociobiology*, 8: 41-46.
- WINN, H.E. and L.K. WINN, 1978. The song of the humpback whale Megaptera novaeangliae in the West Indies. Marine Biology, 47: 97-114.

